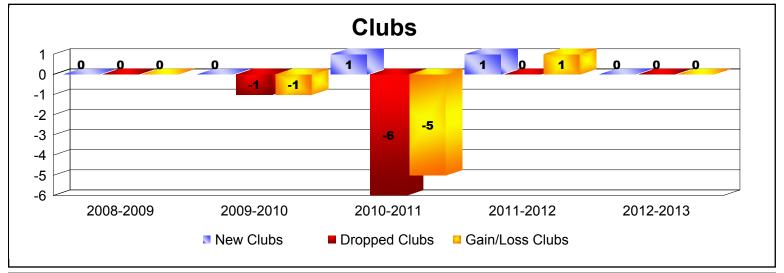
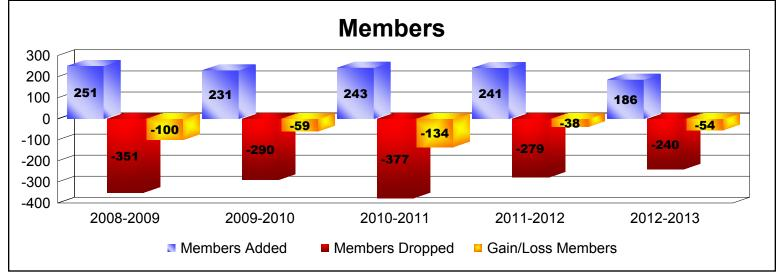
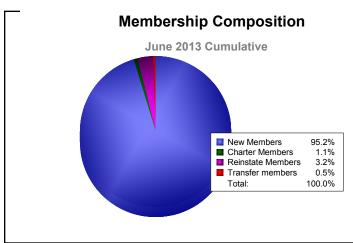
District 331 A

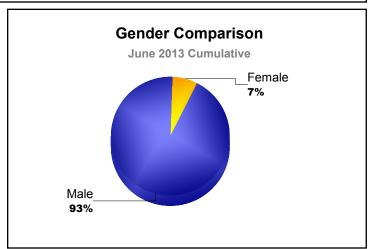
As of June 2013 Cumulative

Year	New Clubs	Dropped Clubs	Gain/ Loss Clubs	New Members	Charter Members	Reinstate Members	Transfer Members	Total Member Added	Total Members Dropped	Gain/ Loss Members
2008-2009	0	0	0	237	9	3	2	251	-351	-100
2009-2010	0	-1	-1	217	1	3	10	231	-290	-59
2010-2011	1	-6	-5	166	52	2	23	243	-377	-134
2011-2012	1	0	1	212	27	2	0	241	-279	-38
2012-2013	0	0	0	177	2	6	1	186	-240	-54
Average	0	-1	-1	202	18	3	7	230	-307	-77









MBR0065 Page 1 of 1 9/12/2013 11:20:01AM